

Multi-Motion Bed

Adjustable homecare beds that offer superior functionality and an enhanced sleep experience.



Experience Functional Excellence

Introducing the Royale Multi-Motion adjustable home care bed, carefully crafted to meet the clinical needs of users while seamlessly integrating into any home environment.

With full hospital-grade profiling functions, it prioritises user comfort, positioning, and safety. Available in various sizes with a range of accessories to cater to an individual's functional and clinical requirements.

In addition to its functionality, this bed features a modern design that effortlessly complements any home decor, ensuring seamless integration into your living space.



Elevate Your Sleep Experience

Independent Movement Functions



Back Rest

Enables independent adjustment of the upper bed section, including the head and upper body, for personalised positioning. Enhances comfort, postural support, and ease of transfers.





Knee Break

Allows independent elevation of the bed's knee area. Helps improve circulation and alleviate lower back and leg pressure, providing personalised comfort for various activities like reading, watching TV, or relaxing.





Height

Raise and lower the entire bed to enhance accessibility for the user and carer, providing better ergonomics during user care while reducing risk of poor manual handling.





Trendelenburg

Allows a user to be positioned in supine (lying flat on their back) with their feet elevated above their head, or in reverse Trendelenburg, with their head elevated higher than their feet.



Clinical Justification

Positioning for pressure area care and other medical conditions: Four function bed including backrest adjustment, knee break, bed height adjustment and bed tilt.


Falls prevention: Ultra-low design decreases the distance between the bed and the floor, reducing the risk of serious injury.

Compatibility with other equipment: Sufficient underbed clearance for patient transfer devices. Ease of use: Hand control is back lit for night-time use with easy press buttons and connected to the bed base to reduce risks of hand control misplacement.

Simple to move: Adjust bed placement with ease. Equipped with eight smooth-swivel castors, with one lockable castor on each corner.


Safety: Battery backup in the event of a power outage. Bed height adjustment for safer independent transfers and for carer manual handling tasks.

Customise Your Comfort



Upholstery

Industrial grade, soft-touch woven fabric is available in 2 contemporary colours: Ardo Grey and Jet Black to suit your personal style.



Size Options

Available in 4 sizes to suit the size of your living space:



Head Board

Ultra padded headboard acts as a plush protective barrier to prevent pillows, cushions, and positioning aids from slipping.*



Foot Board

Ultra padded footboard acts as a plush protective barrier to prevent pillows, cushions, and positioning aids from slipping.*

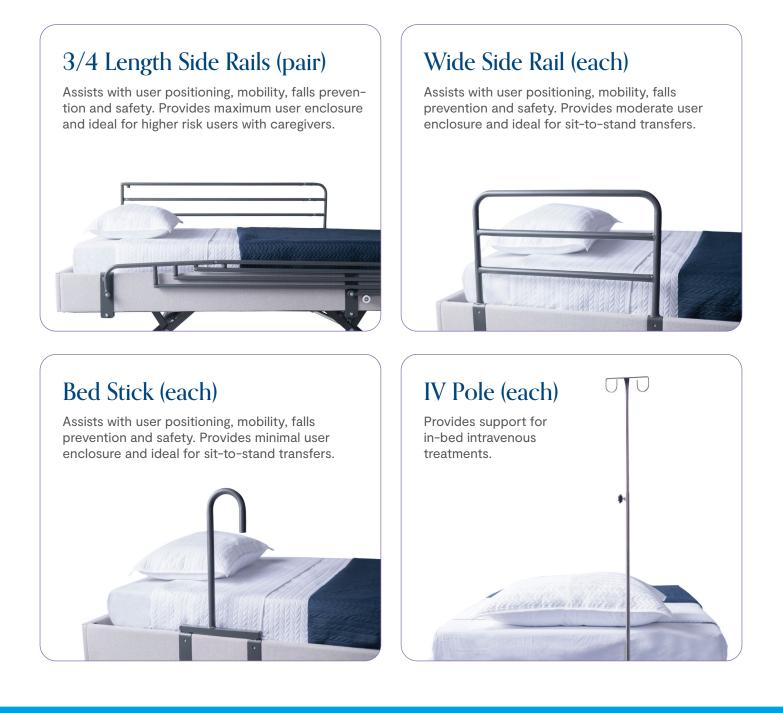


*Please note headboards and footboards are non weight bearing (lateral and vertical)

Explore Accessories for Safety & Support

Safety within a home care environment is essential to ensuring user and carer peace of mind. The Royale Multi-Motion Bed comes equipped with inbuilt safety features including battery back-up and padded bed surrounds. To further promote user safety, additional accessories can be purchased which can provide extra comfort, reassurance, and support.

Bed rails can assist with falls prevention, enhanced stability during transfers, therapeutic positioning, as well as provide a sense of security.



Range Specifcations & Product List

| Specifications | Single | King Single | Double | Queen |
|--------------------------------|-----------|-------------|-----------|-----------|
| Overall Width | 100cm | 115cm | 143cm | 158cm |
| Overall Length | 214cm | 214cm | 214cm | 214cm |
| Mattress Platform Width | 90cm | 105cm | 135cm | 150cm |
| Mattress Platform Length | 203cm | 203cm | 203cm | 203cm |
| Mattress Platform Height | 21-64cm | 21-64cm | 21-64cm | 23-65cm |
| Overall Height | 24-69cm | 24-69cm | 24-69cm | 24-67cm |
| Back Rest Angle Adjustment | 0° to 60° | 0° to 60° | 0° to 60° | 0° to 60° |
| Knee Break Angle Adjustment | 0° to 45° | 0° to 45° | 0° to 45° | 0° to 45° |
| Trendelenburg Tilt Degree | 0° to 13° | 0° to 13° | 0° to 13° | 0° to 13° |
| SWL (inclusive of accessories) | 210kg | 210kg | 310kg | 310kg |

| Product List | | Single | King Single | Double | | Queen | | | | |
|----------------------------------|--|---------------------|----------------------|---------|--------------------|---------|--|--|--|--|
| Ardo Grey | | | | | | | | | | |
| Bed | | S306616 | S306614 | S306612 | | S306618 | | | | |
| Head Board | | S306638 | S306634 | S306632 | | S306636 | | | | |
| Foot Board | | S306630 | S306626 | S3(|)6624 | S306628 | | | | |
| Jet Black | | | | | | | | | | |
| Bed | | S306615 | S306613 | S306611 | | S306617 | | | | |
| Head Board | | S306637 | S306633 | S306631 | | S306635 | | | | |
| Foot Board | | S306629 | S306625 | S306623 | | S306627 | | | | |
| Accessories | | | | | | | | | | |
| 3/4 Length Side Rails S306641 | | side Rail 806643 | Bed Stick S306640 | | IV Pole S306639 | | | | | |

Quality Assurance

ILS is dedicated to providing the highest quality in assistive technology equipment, which is why all our Royale Medical products are registered with the Therapeutic Goods Administration (TGA) and certified to the Australian/New Zealand Standard (AS/NZS).

- TGA Registration (ARTG: 389030)
- · AS/NZS IEC 60601.1:2015
- · IEC 60601-2-52 (Edition 1.1 2015-03)

Warranty

All Royale Medical Beds have a 2-year warranty on electrical components and 10-year warranty on steel frame.

Terms and conditions apply: 2-year electrical component warranty covers electronics including hand control, actuators, and control box. (Excluding battery backup which is 1-year). 10-year on steel frame and 5-year structural warranty on timber frame.